


## Volume 7 – 10 July 2013 A newsletter for the Pyraloidea fans

#### **Editorial**

Dear Pyraloidea fans,

Welcome to this 7th edition of our newsletter. The last year has been almost as exciting for me as the preceding. I haven't yet been in the field, and our planet's biodiversity continues to diminish and to be poorly managed, but scientifically speaking I have reasons to be happy. Firstly, I was able to secure funding to hire Théo Léger at our Museum for three years to do his Ph.D.; his research will focus on the phylogeny of Crambinae and Scopariinae, with Matthias Nuss as co-supervisor. Théo did his M.Sc. project with me on genus Catharylla, successfully defending last September and he tells us more about his project on page 4. Following the termination of my own Ph.D. on the phylogeny of the Crambinae 21 years ago, I kept thinking about it and that I should take it up again with the new methods made available since, but also that it was too big an undertaking given the limited research time I have. So with Théo on board, I feel that finally some answers to my questions will become available. My second reason to rejoice is the publication of Regier et al.



Glaucocharis holanthes (Meyrick) from New Zealand. Photo by Birgit Rhode, NZAC, Landcare Research, Auckland.

(2012) 'A molecular phylogeny for the pyraloid moths (Lepidoptera: Pyraloidea) and its implications for higher-level classification'. More on the conclusions of this project is available on page 2.

I thank all of the contributors who sent material for publication and as usual please

send me any changes of address for the next issue and don't be shy if you want to take over for the 2014 issue. Finally, don't hesitate to disseminate PP widely!

Cheers,

Bernard Landry

This issue was made possible with the help of David Agassiz, Jurate & Willy De Prins, Christian Guillermet, Robert Hoare, Théo Léger, Matthias Nuss, Eivind Palm, Colin Plant, Qi Mujie, Birgit Rhode, Alma Solis, Kevin Tuck, and Shen-Horn Yen.

The **logo** of **The Pyraloid Planet** was created by **Florence Marteau** of the Muséum d'histoire naturelle, Geneva, Switzerland, and the layout of this issue was made by **Corinne Charvet** of the same institution.

# A molecular phylogeny for the pyraloid moths

In relation to family-group taxa of Pyraloidea, systematists working with morphological characters have not been able to unravel clear phylogenetic relationships except for the division of Pyraloidea into two subgroups, Pyraliformes (=Pyralidae sensu stricto) and Crambiformes (=Crambidae). Regier et al. (2012) were able to fill this knowledge gap partly. Up to five nuclear genes were sequenced for 42 pyraloid species of 18 of the 22 subfamilies and up to 14 additional genes for 21 of the pyraloid species studied plus all 24 outgroup taxa. Cathariinae, Cybalomiinae, Heliothelinae, and Linostinae were not included in the study. As can be seen in Fig. below, the two

major groups of subfamilies are maximally supported and such is also the case for all branches recovered in the Pyraliformes except two obtaining more than 90% support. In Crambiformes, the phylogeny is maximally supported for many branches, such as, for example the Pyraustinae + Spilomelinae clade, with Wurthiinae nested within the latter and hence synonymized. A 'wet-habitat clade' made of Acentropinae, Midilinae and Schoenobiinae is also maximally supported as well as a clade made of Crambinae + Acentropinae + Musotiminae + Midilinae + Scopariinae + Schoenobiinae and a clade made of Crambinae and Scopariinae. The latter finding provided a strong argument for studying the phylogeny of both subfamilies in conjunction, which is reflected in Théo Léger's Ph.D. project (see p. 4). Another proposed clade, the 'Mustard

oil clade,' for which the majority of caterpillars for which the host plant is known feed on Brassicales, is made of Glaphyriinae, including Evergestinae and Noordinae, which are synonymized with Glaphyriinae. Further research should be extended to the four subfamilies not included in this study and to more of the divergent lineages within each of the larger subfamilies, but it provides a framework on which morphological and other characters can be better interpreted to possibly unravel new evidence of relationship at lower taxonomic level. An opportunity to add to this entire dataset may not present itself in the future, but separate analyses of clades recovered in this study is certainly an interesting avenue to pursue.

Bernard Landry

#### ML topology for nt123(19gn) is displayed.

Bootstrap percentages: nt123(19gn), nt123\_partition(19gn), nt123\_degen1(19gn), nt123(5gn) boostrap percentage <50</p> Midila, 5 Midilinae '[]' = Node not recovered in ML topology for that data set 100,100,97,97 Cacographis, 19 Midilinae Midilinae 71,50,[-],[-] Dismidila, 5 "Wet Habitat Clade" Scirpophaga, 19 Schoenobiinae 86,79,74,50 92,89,[-],89 Petrophila, 19 Aulacodes, 5 Acentropinae 71,51,83,[-] Acentropinae nt of Scirn Schoenobiinae Rupela, 19 100,100,100,99 84.74. 100,100,100,97 Crambinae Crambinae Catoptria, 19 "CAMMSS Clade" Crambus, 5 Chilo, 5 100,100,99,93 Crambinae 100,100,98,80 100.100.100.98 Scoparia, 5 Scopariinae Eudonia, 19 copariinae Neurophyseta, 19 Musotiminae "non- PS Clade" Evergestinae Everaestis, 19 99,99,100,97 16 "Mustard Oil 100,100,76,97 Crocidolomia, 5 Evergestinae 99,100,99,62 Clade" ,50,-,52 Glaphyriinae Cosmopterosis, 5 18 72,63,79, [-] Noorda, 19 Noordinae 19 100,100,100,99 21 "OG Clade Chalcoela, 5 Glaphyriinae 100,100,100,97 CRAMBIDAE Dicymolomia, 19 Glaphyriinae 85,88, [-],79 22 Dichogama, 5 Glaphyriinae 100,100,100,57 Syntonarcha, 19 Cliniodes, 5 100,100,97,99 Odontiinae Odontiinae 23 Phaeodropsis, 19 Spilomelinae Wurthiinae 24 Niphopyralis, 19 25 Spilomelinae "PS Clade" Diaphania, 5 100,100,100,93 Mesocondyla, 5 Spilomelinae 26 PYRALOIDEA 100,100,95,99 **28** Ostrinia, 5 Pyrausta, 19 Pyraustinae Pýraustinae N.B., for nt123 degen1 19 genes only 100,100,100,99 **29** H. (Hypsopygia), 19 **30** H. (Ocinara), 5 the outgroup taxon Hybiaea is sister to Pyralidae in best ML tree, but with only 29% Pyralinae 100,100,59,98 30 Pýralinae Pyralinae otstrap support, versus 62% monophyly of Pyraloidea. 100,100,100,97 Pyralis, 5 31 Gauna, 19 100,100,98,94 Pyralinae 100,100,87,99 <u>35</u> Salma, 5 Accinctapubes, Epipaschiinae Epipaschiinae 100,100,99,89 33 100,100,92,99 <u>36</u> Ambesa, 19 Dioryctria, 5 Phycitinae Phycitinae 100,100,100,97 100,100,100,99 anidentified, 5 Phycitinae Placement of node 40 in 5 gn nt123 tree 100,100,93, [-] Phycitinae [-],[-],[-],81 Plodia, 19 Galleriinae 100,100,95,98 Galleria, 5 39 **PYRALIDAE** 99,100,88,94 40 Macrotheca, 19 Galleriinae 93,90,-,[-] Monoloxis, 19 Chrysauginae Polyterpnes, 19 Chrysauginae Outgroups

Maximum likelihood estimate of phylogenetic relationships in Pyraloidea obtained from 500 GARLI searches under a GTR + gamma + I model for all nucleotides (unpartitioned). Bootstrap support values (1000 bootstrap replicates) above branches for: nt123 (19 genes), nt123\_partitioned (19 genes), degen-1 (19 genes), and nt123 (5 genes). Hyphen (-) denotes bootstrap value <50%. Square brackets denote node not present in the best ML tree for that analysis. Node numbers (to the right of node) are used to organize text presentation of phylogeny. Dotted lines and associated bootstrap values show alternative placements for selected taxa. The number of genes sequenced (5 vs. 19) is given after each genus name. From Regier et al., 2012 (see reference in GlobIZ).

#### **GlobIZ News 2013**

During the last 12 months, the number of valid species included in the Global Information System on Pyraloidea (GlobIZ) increased by 946 (+ 190 synonyms) to a total of 14,135 (+ 5,638 synonyms). Some 2,100 changes were made by six contributors to GlobIZ pages.

With increasing completeness of the dataset, efforts of editing data are more and more shifting to improve the quality of records, e.g., by verifying original references as well as adding the references for generic transfers and status changes of taxa.

Everybody is welcome to verify data using the public domain <a href="https://www.pyraloidea.org">www.pyraloidea.org</a> and report missing data or mistakes to Bernard Landry or Matthias Nuss. Moreover, I would be more than happy to provide anybody interested in editing data the right to enter the database for that purpose.

**Matthias Nuss** 





Holotype male (a) and allotype female (b) of *Diplopseustoides mineti* C. Guillermet, 2013 described as a new genus and species in the Spilomelinae from Réunion. Reference available in GlobIZ.

### Progress in recording the Pyraloidea of Bulgaria: some preliminary data

There is no complete list of Pyraloidea (Crambidae & Pyralidae) of Bulgaria. The European checklist by Karsholt & Razowski (1996) is very incomplete, contains a few errors and, of course, lacks supporting data. However, the Balkans provide one route by which many species may colonise Europe as a consequence of climate change, so it is important to know the nature of the existing fauna in this area.

The earliest existing data is from Johann and Ludmilla Haberhauer, who collected in the areas around Varna and Sliven in 1861 & 1862 (Lederer, 1863). That list was drawn upon heavily by Rebel (1903) who summarised Bulgarian information to date (though there is much confusion as a consequence of changes to national boundaries). Figure 1 shows the number of species listed for Bulgaria against year; the data from Rebel (1903) are clear; it is interesting that after 1903 there has been a steady rise in the number of recorded species with the trend line describing a slope of more or less 45 degrees.

Of course, not all species are recorded in all years – a closer look at the number of species recorded in each year is interesting (Fig. 2).

The peak during the 1930s is largely due to the independent activities of Popescu-Gorj (Black Sea coast) and Tuleshkov (mostly in the south-west). In the 1980s, short review papers covering various small groups were published by Julius Ganev; unfortunately, many of these records lacked supporting data so that the year of the report is not clear. It is likely that Ganev repeated many data from earlier publications so that the trend of the graph in Figure 2 is also perhaps closer to 45 degrees? It is not possible to know.

Data accumulated in the last 20 years has come from personal collecting trips and the efforts of Dr Stoyan Beshkov and Dr Boyan Zlatkov who have retained all of the unwanted material from their many light-trapping sessions and mailed this to me for identification in England (Photograph 1). Of course, most pyralids within these samples are damaged; identification has been based on genitalia dissection even for very common species!

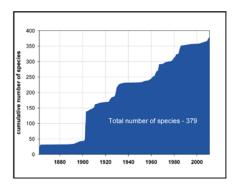


Fig. 1. Number of species of Pyraloidea known from Bulgaria versus year.

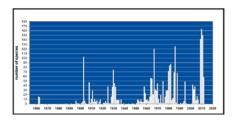


Fig. 2. Actual number of taxa (Pyraloidea) recorded in Bulgaria for the year shown. There are data for 98 of the years from 1862 to 2012 (= 98 of 151 years = 65%).



Photo 1. Sample from a single night of light trapping by S. Beshkov & B. Zlatkov. The Pyraloidea are to be found inside this pile and named by dissection.

The geographical coverage of the country is acceptable and is shown in Figure 3.

At the start of 2013, I have data for 380 taxa; this represents 377 full species and 3 endemic subspecies. Of these, 238 (62% of taxa) are reported in years 2000 – 2012. A further 46 were last recorded between 1980 and 1999 and are *likely* to be still present; if so, that would raise the total of the "current" fauna to 284 species (=75 % of listed taxa). Using the *EstimateS* freeware, "Accumulation Curves" have been generated (Figure 3).

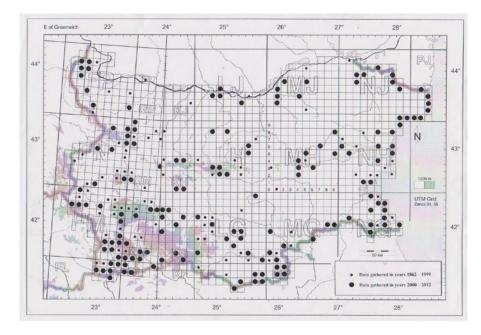


Fig. 3. Distribution of UTM grid squares for which data on Pyraloidea are available

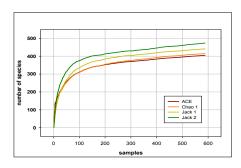


Fig. 4. Species accumulation curves for the diversity indices: Abundance-based Coverage Estimator (ACE), Estimator by Chao (Chao 1), Jackknife Estimators (Jack 1 and Jack 2). The number of randomizations is 100.

The results are different for each index: between 25 and 94 additional taxa are predicted. A further 94 pyrales is highly improbable; the addition of a further 25 is very possible. Some additional data may facilitate the non-scientific predictions:

42 species were *certainly* first recorded before 1900.

136 species (36%) were *probably* first recorded prior to 1900.

93 species were first recorded between 1900 and 1950

## Thus, 60% of the overall fauna was recorded by 1950.

Not all published data state the year of the record, but an additional 56 species were probably recorded before 1950. If this is true, then 75% of the fauna was recorded by year 1950.

Therefore, 25% of species were not recorded until after 1950.

21 species were first recorded during the 1980s.

18 species were first recorded in the years 2000 to 2012.

Most species recorded since 1950 were probably overlooked. However, it is possible that some are genuinely new and this may reflect a change in the pyraloid fauna of the country – perhaps as a consequence of climate change.

For interest, Figure 5 shows the most frequently encountered species, as measured by the number of individual examples captured.

Many data on Bulgarian Pyraloidea hide in private collections or museums. As a self-funding entomologist I am not able to visit every museum in Europe just to look, so it will be very much appreciated if colleagues could look and tell me the information from labels on specimens. This is the final year of survey and is coincident with the 2013 "European Congress of Lepidopterology" which will be held in south-west Bulgaria. It is very much hoped that the many entomologists

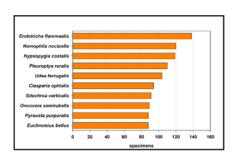


Fig. 5. Most numerically common species (numbers collected)

who are attending this Congress will send me their own collecting data for inclusion.

#### References

Karsholt, O. & Razowski, J. 1996. The Lepidoptera of Europe: a distributional checklist. Apollo Books.

Lederer, J. 1863. Verzeichnis der von Herrn Johann und Frau Ludmilla Haberhauer 1861 und 1862 bei Varna in Bulgarien und Sliven in Rumelien gesammelten Lepidopteren. Wiener Entomologische Monatsschrift 7: 17-27; 40-47, t. 1; Figs 1-13. [= Directory of the Lepidoptera collected by Mr Johann and his wife Ludmilla Haberhauer in 1861 and in 1862 near Varna in Bulgaria and SLIVEN in Rumelia].

Rebel, H. 1903. Studien über die Lepidopterenfauna der Balkanlände. I. Bulgarien und Ostrumelien. Annalen des Naturhistorischen Museums in Wien 18: 123-347.

#### Acknowledgements

The accumulation curve was produced by Dr Elena Tasheva, an ecologist at the Sofia University "St. Kliment Ohridski", Faculty of Biology. I have very much enjoyed the company, on collecting trips, of my good friends Dr. Stoyan Beshkov and Dr. Boyan Zlatkov, who have also sent me the material from their lamps at the times of year when I was in England.

Colin Plant

## Budding pyraloid specialists

# Unravelling the phylogenetic relationships of the Crambinae and Scopariinae

My name is Théo Léger and I just started my Ph.D. under the supervision of Bernard Landry and Matthias Nuss. My main goal is to investigate the phylogenetic relationships within and around the Crambinae and Scopariinae based on morphology and molecular data. I wish to test the monophyly of both subfamilies and their previously categorized lineages (tribes), and to infer the biogeography of the groups recovered and the evolution of their feeding habits. I am also going to develop an interactive key to the genera of Crambinae and Scopariinae of Europe.

I previously worked on a revision of the Neotropical Crambinae genus *Catharylla* for my M.Sc. I described six new species and drew a morphological and molecular phylogeny of the group and related Crambinae species. The manuscript is in the process of being submitted.

Facing a lack of freshly collected material pertaining to my current project, I would be grateful to anyone who could supply alcohol-preserved material or dried material collected less than three years ago from any Crambinae or Scopariinae, especially material from the Nearctic, Paleotropic, Oriental and Australasian regions. I'm especially looking for fresh material of the following genera: Crambinae: Ancylolomia, Charltona, Corynophora, Eoreuma, Eschata, Eufernaldia, Gargela, Hednota, Hemiplatytes, Mestolobes, Mesolia, Metaeuchromius, Occidentalia, Orthomecyna, Neargyria, Protyparcha, Roxita, Surattha, Tawhitia, Thopeutis, Urola, Vaxi, Xubida; Scopariinae: Afrarpia, Afroscoparia, Antiscopa, Davana, Eclipsiodes, Elusia, Eudipleurina, Exsilirarcha, Gibeauxia, Notocrambus, Pagmanella, and Toulgoetodes. I thank you in advance for your help.

Théo Léger



Théo Léger at Serra Bonita Reserve, Bahía, Brazil. Photo by B. Landry, 2011.

#### **Greetings from South Korea**

My name is Mujie Qi, a Chinese student. I am 30 years old. Now I am studying for my doctoral degree at the University of Incheon, South Korea, with Prof. Yang-Seop Bae, who works on Microlepidoptera, especially Tortricidae and Pyraloidea.

Before the start of my Ph.D., I obtained my Bachelor's and Master's degrees at Northeast Forestry University, Harbin, China. The topic of my Master's thesis was a systematic study of the Cassidinae (Coleoptera: Hispidae) from Northeast China, which gave me some basic knowledge on taxonomy. I have to admit that taxonomy never failed to fascinate me, so I decided to study in this field more deeply and now my Ph.D. dissertation's topic is a systematic study of the Phycitinae from NE China. As you may know, the moths of this group do not show high variation in wing colour and pattern, but they are serious pests of many trees. As an important forestry region, NE China has little information on its Phycitinae fauna, so it is time to study this group more deeply in this region. As our laboratory includes collections from Southeast Asia, I hope to look at some more groups of Pyraloidea, such as the Pyraustinae or Acentropinae, in the future.

This year I am trying to graduate and I hope to get a job related to insect taxonomy. Although China is a vast country with abundant natural resources, there are a few experts focusing on taxonomy, so we still have a long way to go, and probably I will need help from the experts of Pyraloidea. I hope to dedicate myself to the taxonomy of Chinese Pyraloidea for all my life and to work along with researchers and students of Pyraloidea from all over the world in the near future.

Finally, I would like to thank Dr. Matthias Nuss and Dr. Bernard Landry for inviting me to introduce myself here. I really appreciate this great opportunity to meet all those who work on Pyraloidea. I wish you all a happy and healthy year and that your work is going well.

Mujie Qi

Larva of *Parapoynx crisonalis* (photo by: Chia-Hsuan Wei)

## Phylogenetic studies in Acentropinae

Miss Ling-Ying Tsai, a master's student with Dr. Shen-Horn Yen, National Sun Yat-Sen University, Kaohsiung, Taiwan, has just completed her thesis entitled "Phylogeny of the genus Parapoynx (Lepidoptera: Crambidae: Acentropinae) with special reference to the evolution of host utilization". In the earlier phase of this study, Ling-Ying spent about one year to rear caterpillars of various Parapoynx collected from Asia, Australia, Europe and America in order to evaluate the host plant specificity and the behaviors of shelter building. She found that the host plant specificity of *Parapoynx* is not relevant with plant systematics, but the growing forms of aquatic plants. In order to understand the correlations between the moth phylogeny, plant growing form, habitat and shelter style, Ying-Ling first reconstructed a phylogeny based on two molecular markers from nearly 80 species representing many lineages of the subfamily and a schoenobiine species as the outgroup. The phylogenetic pattern shows that Parapoynx represents a relatively basal group of Acentropinae, and this finding contradicts the earlier hypotheses that Acentropinae "gradually evolved larval tracheal gills" from the lineages without tracheal gills. Meanwhile, "terrestrial immature stages" have evolved independently from aquatic forms several times. The most important finding is that the enigmatic genus Acentria is a derived group within Acentropinae rather the most basal lineage. Regarding the evolution of Parapoynx, none of the species from the same continent, sharing similar wing pattern, living in the same habitat type, and constructing the same shelter style form a monophyletic group. This result suggests that the diversification of aquatic Lepidoptera is much more complex than those of aquatic Coleoptera and Odonata. Ying-Ling wishes to thank Alma Solis, Richard Brown, David Agassiz and Matthias Nuss for providing material from North America, Africa and Europe.

Shen-Horn Yen



#### News from...

#### **Alma Solis**

The really big accomplishment in pyraloids was the molecular phylogeny of the Pyraloidea (Regier et al., 2013) written with many pyraloid workers. I presented these results at the Lepidopterists' Society in Colorado, the Entomological Society of American meeting in Knoxville, and the International Congress of Entomology in Daegu, South Korea. I was involved in the Anania coronata paper by Yang (et al.) that used morphology and DNA barcoding to show the presence of cryptic species. Bo Sullivan and I described a new species of Palpita from North Carolina. Paul Goldstein, who has very kindly stepped in to help me get some of my pyraloid papers out, finished the Schacontia paper. This paper began its evolution long ago with Gene Munroe who brought the genus to my attention when we were working on the Neotropical checklist, and that I subsequently transferred to the Glaphyriinae from the Cybalomiinae. Paul Goldstein has started working on Costa Rican Desmia that I have been working off and on for decades with Dan Janzen and Winnie Hallwachs. In press is a book on Potential Invasive Insects with a chapter in collaboration with my Colombian student, Ana Diaz, on Neoleucinodes elegantalis, the tomato fruit borer. Finally Mark Metz and I have been working on a morphological review of Diatraea for a DNA barcoding to tie them to adults.

long time that shall be completed soon. We have discovered a new species from the Midwestern U.S. feeding on eastern gamagrass. In press is a short note on the discovery of Diatraea tabernella in the Cauca Valley of Colombia. Last fall Brian Scholtens and I got together for two very long days at the USNM in Washington, DC to work on an update of the Nearctic pyraloid checklist. We decided that the issues surrounding the dissertation on North American Chrysauginae by E.D. Cashatt (known as Tim) required resolution; we are currently working on a manuscript to validate the taxa described whose names have been floating around in the literature. Last summer I was able to do some fieldwork after the Lepidopterists' Society in southwestern Colorado, including the Comanche National Grassland (wow! What a place! and mostly phycitines). Then I went to Valles Caldera National Preserve (VCNP) in northwestern New Mexico; in Colorado I discovered many new pyraloid extensions and records from VCNP species. On a final note, I certified to scuba dive in February; my long-term goal with this is to find/see/photograph aquatic pyraloids. I have either many short manuscripts or one large one on North American acentropines that I need to finish. I presented on my many findings about acentropines at the Lepidopterists' Society meeting in Colorado, including a movie of the immatures of P. avernalis and the use of

P.S. I finally had an opportunity to go back to the Canadian National Collection in Ottawa in March. I was invited by the Canadian Dept. of Agriculture to review a genomics project and so I stayed a few days to work on the Epipaschiinae (yes, I am still working on the MONA fascicle for this group). Lo and behold! The species were already sorted and identified by none other than ME!! I had completely forgotten that I had done this as a student in the 80's. What a nice surprise!

Alma Solis

#### **David Agassiz**

The staff of the Hope Entomological Collections, Oxford University Museum of Natural History has just completed imaging all their Lepidoptera types and hope to have them on line by the end of the year. These include a lot of Walker types and there are certainly pyrales among them. If you are interested in any specific species you can contact James Hogan (james.hogan@oum. ox.ac.uk).

David Agassiz

#### **Eivind Palm**

I have produced a long article on rare and rarely pictured phycitines of Europe in our Danish journal "Lepidoptera". The first part was printed in May and the 2nd part will appear in October-November. More than 100 color pictures of mainly south European phycitines and a little about the biology of each species are presented. The text is in Danish, but at the end there is a small English summary. Anyone interested can get a PDF copy by requesting me at Epalm32@ gmail.com.

**Eivind Palm** 



Psorosa dahliella Barberino



Pupa of new species of Diatraea at the base of eastern gamagrass.

#### **Kevin Tuck**

Xi Cui Du (Southwest University, Chongqing, P.R. China) is studying Pyraloidea at the BMNH from March 2013 to February 2014. During her visit she is also starting to curate the Spilomelinae, disentangling them from the Pyraustinae s.l. and placing them in a new, separate, layout.

Kevin Tuck



#### On the web

#### **Afromoths**

The website <a href="https://www.afromoths.net">www.afromoths.net</a> currently contains 35,450 species-group names. The ultimate aim is to present information on ALL Afrotropical moth species. There are currently 1913 species-group names in the Pyralidae and 2402 species-group names in the Crambidae, of which resp. 1400 and 1631 have species status; other names in this category are either synonyms or unavailable names. The number of referenced species-group names of which the original description has been checked from the primary source is shown in the table:

The main enhancement of the website is the possibility to include images of specimens, not just automatically generated maps as in the former release. Since this is a very recent feature, there are not many pictures yet, just four in the Crambidae (Bocchoris inspersalis, Cadarena pudoraria, Filodes costivitralis and Maruca vitrata) and only 1 in the Pyralidae (Mittonia hampsoni). We would therefore like to advertise a request for pictures of Afrotropical moths, which we may include on the website, stating your name and the faunistic data, as shown

under the accompanying figures. This information can best be stored in the file name, e. g. Cadarena\_pudoraria\_DRC\_Katanga\_FrontierMine\_nearSakaria\_17JAN2013\_

Nvoaden.jpg. We would like to thank you very much in advance for your cooperation.

Jurate and Willy De Prins

	Species-group names	Species status	Names with reference to the original description	Original description checked
Pyralidae	1913	1400 (73%)	1864 (97%)	1154 (60%)
Crambidae	2402	1631 (68%)	2361 (98%)	1399 (58%)



Cadarena pudoraria (Hübner, 1825), Democratic Republic of Congo, Katanga, Frontier Mine, near Sakania, 17.i.2013. ©Nigel Voaden.



Mittonia hampsoni (Distant, 1897), Democratic Republic of Congo, Katanga, Frontier Mine, near Sakania, 22.xii.2012. ©Nigel Voaden.

The Pyraloid Planet 7 - 2013

#### "Membership" list

David Agassiz
The Garden House, Stafford Place
Weston-super-Mare BS23 2QZ
UNITED KINGDOM
e-mail: agassiz@btinternet.com;
D.Agassiz@nhm.ac.uk

Stacey Anderson
Entomology Technician
NAQS - AQIS Darwin
PO Box 37846, Winnellie, NT 0821
AUSTRALIA
e-mail: Stacey.Anderson@aqis.gov.au

J. E. F. Asselbergs Neerland 20 NL-4614 GD Bergen-op-Zoom NETHERLANDS

e-mail: JEF.Asselbergs@hetnet.nl

Dino Aulakh # 177 Charan Bagh Patiala, Punjab 147001 INDIA

e-mail: dinotude.sym@gmail.com

Yang Seup Bae Incheon University Incheon, KOREA e-mail: baeys@incheon.ac.kr

George J. Balogh 6275 Liteolier Street Portage, Michigan 49024-2394 U.S.A.

e-mail: bugdr@att.net

Hans Bänziger Department of Entomology Faculty of Agriculture Chiang Mai University Chiang Mai 50200 THAILAND

e-mail: sangdao.banziger@cmu.ac.th

Alejandro Barro Dpto Biología Animal y Humana Facultad de Biología Universidad de La Habana Calle 25 # 455 entre J e I Vedado CP 10400 La Habana, CUBA e-mail: abarro@fbio.uh.cu

Graziano Bassi Via San Martino 25 I-10051 Avigliana (TO) ITALY

e-mail: graziano.bassi@alice.it

Franziska Bauer
Sektion Lepidoptera
Museum für Tierkunde
Senckenberg Naturhistorische Sammlungen
Dresden
Königsbrücker Landstraße 159
D-01109 Dresden
GERMANY
e-mail: franziska.bauer@senckenberg.de

Vitor O. Becker Reserva Serra Bonita P.O. Box 001 45880-970 Camacan BRAZIL

e-mail: vitor.o.becker@gmail.com

Rebecca Bennik
New Zealand Arthropod Collection (NZAC)
Landcare Research
Private Bag 92170
Auckland 1142
NEW ZEALAND
e-mail: rmbennik@hotmail.com

Richard L. Brown Mississippi Entomological Museum Mississippi State, MS 39762 U.S.A. Email: moth@ra.msstate.edu

Fuqiang Chen Institute of Zoology Chinese Academy of Sciences 1, Beichen West Road, Chaoyang District Beijing 100101, P. R. CHINA e-mail: chenfq@ioz.ac.cn

José Clavijo
Museo del Instituto de Zoología Agrícola
Facultad de Agronomía
Universidad Central de Venezuela
Apartado 4579, C.P. 2101-A
Maracay (Aragua)

VENEZUELA

e-mail: clamiche@telcel.net.ve

Alexandre-Pierre Cotty Sion SWITZERLAND

e-mail: alexandre.cotty@gmail.com

Willy De Prins Dorpstraat 401B B-3061 Leefdaal BELGIUM

e-mail: Willy.deprins@gmail.com

Julian P. Donahue Natural History Museum of Los Angeles County 900 Exposition Boulevard Los Angeles CA 90007-4057

e-mail: julian.donahue@gmail.com

Xicui Du
College of Plant Protection
Southwest University
Beibei District, Chongging 400716

CHINA

e-mail: lucy2073@sina.com

Marc Epstein Senior Insect Biosystematist, Lepidoptera Plant Pest Diagnostic Branch California Dept. of Food & Agriculture 3294 Meadowview Rd Sacramento, CA 95832-1448

U.S.A.

e-mail: mepstein@cdfa.ca.gov

Guillermo Fernandez Institut Cavanilles de Biodiversitat i Biologia Evolutiva C/ Catedrático José Beltrán n°2 E-46980 Paterna SPAIN e-mail: guillermo.fernandez@uv.es

Clifford D. Ferris 5405 Bill Nye Avenue, R.R. #3 Laramie, WY 82070 U.S.A. e-mail: cdferris@uwyo.edu

Reinhard Gaedike Florusstraße 5 D-53225 Bonn GERMANY

e-mail: tinagma@msn.com

Barry Goater 27 Hiltingbury Road "The Ridge" GB-SO53 5SR Chandlers Ford (Hampshire) UNITED KINGDOM e-mail: barrygoater@tiscali.co.uk

Kurt Grimm
Fruthwilerstrasse 65d
CH-8272 Ermatingen
SWITZERLAND

e-mail: kurtgrimm@bluewin.ch

Chris Grinter
Denver Museum of Nature & Science
2001 Colorado Blvd.
Denver, Colorado 80205
U.S.A.
e-mail: Christopher.Grinter@dmns.org

Christian Guillermet 11 Ruelle des Amandiers Garbejaire 108 F-06560 Valbonne Sophia Antipolis FRANCE

e-mail: chring@club-internet.fr

John Hawking
Murray Darling Freshwater Research Centre
La Trobe University
University Drive
PO Box 991
Wodonga, Vic 3690
AUSTRALIA
e-mail: J.Hawking@latrobe.edu.au

James E. Hayden Curator of Lepidoptera

Florida State Collection of Arthropods FDACS, Division of Plant Industry

P.O. Box 147100

Gainesville, FL 32614-7100

U.S.A.

e-mail: jehayden63@gmail.com

Bob Heckford 67 Newnham Road

GB-PL7 4AW Plympton (Plymouth), S. Devon

UNITED KINGDOM

e-mail: bob.heckford@btinternet.com

John B. Heppner

Florida State Collection of Arthropods

Division of Plant Industry Florida Department of Agriculture

P.O. Box 147100

Gainesville, Florida 32614-7100

U.S.A.

e-mail: jheppner@flmnh.ufl.edu

Alvaro Herrera Villalobos Enlace con Investigadores UEA de Vertebrados, INBio Apdo Postal 22-3100 Santo Domingo, Heredia

**COSTA RICA** 

e-mail: alherrer@inbio.ac.cr

Robert J. B. Hoare

New Zealand Arthropod Collection (NZAC)

Landcare Research Private Bag 92170 Auckland 1142 NEW ZEALAND

e-mail: HoareR@landcareresearch.co.nz

Ronald W. Hodges 85253 Ridgetop Drive Eugene, Oregon 97405-9535

U.S.A.

e-mail: rwhodges@rhodges.net

Terence Hollingworth 6, impasse Chopin F-31700 Blagnac FRANCE

e-mail: Terence.Hollingworth@airbus.com

Martin Honey
Department of Entomology
Natural History Museum
Cromwell Road
London SW7 5BD
UNITED KINGDOM

e-mail: m.honey@nhm.ac.uk

Marianne Horak Australian National Insect Collection GPO Box 1700, Canberra, ACT, 2601 AUSTRALIA

e-mail: marianne.horak@csiro.au

Robin Howard Las Descargues F-46210 Gorses FRANCE

email: robin.lasdescargues@gmail.com

Peter Huemer

Tiroler Landesmuseum Naturwissenschaften

Feldstrasse 11a A-6020 Innsbruck AUSTRIA

e-mail: p.huemer@tiroler-landesmuseen.at

Utsugi Jinbo

Department of Zoology

National Museum of Nature and Science

Amakubo 4-1-1 Tsukuba-shi

Ibaraki, 305-0005

JAPAN

e-mail: ujinbo@kahaku.go.jp

Ole Karsholt Zoologisk Museum Universitetsparken 15 DK-2100 København Ø

**DENMARK** 

e-mail: okarsholt@snm.ku.dk

Gareth Edward King

Departamento de Biología (Zoología) Universidad Autónoma de Madrid

C/. Darwin, 2

28049 Cantoblanco (Madrid)

**SPAIN** 

e-mail: sterrhinae@gmail.com

Valentina Kirpichnikova Mountain-Taiga Station

Far Eastern Branch of Russian Academy of

Sciences

RU-692533 Gornotajozhnoe,

Ussuri region RUSSIA

e-mail: omelko@ott.ru

Rajesh Kumar

Central Muga Eri Research & Training Institute

Central Silk Board

Ministry of Textiles, Govt. of India

P.O. Ladoigarh Pin Code 785 700 Jorhat, Assam

e-mail: rajesh.ento@gmail.com, rajeshentocmerti@csb.gov.in

Gregor Kunert

Kunert Business Software Deutscher Platz 5c, D-04103 Leipzig GERMANY

e-mail: Gregor.Kunert@kbs-leipzig.de

Hiroshi Kuroko JAPAN

e-mail: vhiroshi@i-next.ne.jp

Bernard Landry

Muséum d'histoire naturelle Route de Malagnou 1, CH-1208 Genève SWITZERLAND

e-mail: bernard.landry@ville-ge.ch

Jean-François Landry

Agriculture and Agri-Food Canada Central Experimental Farm, Neatby Bldg.

960 Carling Avenue Ottawa (Ontario) K1A 0C6, CANADA e-mail: landryif@agr.gc.ca

Théo Léger

Muséum d'histoire naturelle Route de Malagnou 1, CH-1208 Genève SWITZERLAND

e-mail: legerth0@etu.unige.ch

Patrice Leraut

Muséum national d'histoire naturelle

45, rue de Buffon F-75005 Paris FRANCE

e-mail: pleraut@mnhn.fr

Houhun Li

College of Life Sciences, Nankai University

Tianjin 300071 CHINA

e-mail: lihouhun@nankai.edu.cn

Weichun Li

Department of Plant Protection

College of Agronomy Jiangxi Agricultural University Nanchang Economic & Technological

Development Area

Nanchang, Jiangxi Province 330045

**CHINA** 

e-mail: weichunlee@126.com

Jiayu Liu

College of Life Sciences, Nankai University

Tianjin 300071 CHINA

e-mail: fsliujiayu@163.com

Jean-Michel Maes Museo Entomologica AP 527, Leon NICARAGUA

e-mail: jmmaes@ibw.com.ni, jmmaes@yahoo.com

Koen Maes AgroBioSys Intl.

Kleine Smetledestraat 192 B-9230 Wetteren

BELGIUM e-mail: kvmaes@belgacom.net,

kvmaes@telenet.be

Richard Mally Sektion Lepidoptera Museum für Tierkunde

Senckenberg Naturhistorische Sammlungen

Dresden

Königsbrücker Landstraße 159

D-01109 Dresden GERMANY

e-mail: richard.mally@senckenberg.de

Edda Martinez

Mississippi Entomological Museum

Box 9775

Mississippi State, MS 39762

U.S.A.

e-mail: eddalis\_97@yahoo.com

Eric Metzler P.O. Box 45

Alamogordo, New Mexico 88311-0045

U.S.A.

e-mail: spruance@beyondbb.com

Wolfram Mey Museum für Naturkunde Humboldt-Universität Invalidenstr. 43 D-10115 Berlin **GERMANY** 

e-mail: wolfram.mey@mfn-berlin.de

Joël Minet

Muséum national d'histoire naturelle

45, rue de Buffon F-75005 Paris **FRANCE** 

e-mail: minet@mnhn.fr

Andrew Mitchell

Agricultural Scientific Collections Unit, OAI NSW Department of Primary Industries

Forest Rd Orange NSW 2800 **AUSTRALIA** 

e-mail: Andrew.Mitchell@austmus.gov.au

Charlie Mitter

Department of Entomology 4112 Plant Sciences Building University of Maryland College Park, Maryland 20742

U.S.A.

e-mail: cmitter@umd.edu

Shankara Murthy

Department of Agricultural Entomology

UAS. Raichur College of Agriculture Bheemarayanagudi - 585 287

e-mail: smurthyent@gmail.com

Herb H. Neunzig

Department of Entomology North Carolina State University Raleigh, North Carolina, 27695-7613 U.S.A.

e-mail: h.neunzig@gte.net

Matthias Nuss

Staatliche Naturhistorische Sammlungen

Museum für Tierkunde Königsbrücker Landstr. 159 D-01109 Dresden **GERMANY** 

e-mail: matthias.nuss@senckenberg.de

Eivind Palm Seierslevvei 14 Sdr. Sejerselv DK-6280 Højer DENMARK

e-mail: Epalm32@gmail.com

Eugenie Phillips **COSTA RICA** 

e-mail: eugeniephillips@hotmail.com

Colin W. Plant 14 West Road. **Bishops Stortford** Hertfordshire CM23 3QP UNITED KINGDOM

e-mail: cpauk1@ntlworld.com

Jerry A. Powell

Essig Museum of Entomology

201 Wellman Hall University of California Berkeley, CA 94720

U.S.A.

e-mail: powellj@nature.berkeley.edu

Mu-iie Qi

Department of Life Sciences Animal Diversity Laboratory University of Incheon Incheon, 406-772 **KOREA** 

e-mail: qimujie@163.com

Yingdang Ren

Institute of Plant Protection

Henan Academy of Agricultural Science

Zhengzhou 450002

CHINA

e-mail: renyd@126.com

Amanda Roe

Systematics and Evolution CW315 Biological Sciences Bldg

University of Alberta Edmonton, Alberta T6G 2E9

**CANADA** 

e-mail: amandaroe5@gmail.com

**Daniel Rubinoff** 310 Gilmore Hall Dept. of Entomology University of Hawaii 3050 Maile Way, Honolulu Hawaii 96822-2231

U.S.A.

e-mail: rubinoff@hawaii.edu

Michael Sabourin 630 Beaver Meadow Rd. Marshfield, VT 05658

USA

e-mail: mothvet@yahoo.com

Akio Sasaki 11-5, Onoba 5 Akita City Akita Pref., 010-1424

**JAPAN** 

e-mail: scopar089@ybb.ne.jp

Brian Scholtens Biology Department College of Charleston 66 College Street

Charleston, South Carolina 29424-0011

U.S.A.

e-mail: scholtensb@cofc.edu

Rob Schouten

Museon, Dept. of Natural History

Stadhouderslaan 41 NL-2517 HV Den Haag **NETHERLANDS** 

e-mail: rschouten@museon.nl

Christian H. Schulze

Department für Populationsökologie, IECB /

Universität Wien Althanstr. 14. A-1090 Wien **AUSTRIA** 

e-mail: christian.schulze@univie.ac.at

Andreas Segerer

Zoologische Staatssammlung München

Münchhausenstr. 21 D-81247 München **GERMANY** 

e-mail: Andreas.Segerer@zsm.mwn.de

Jay Shaffer

Department of Biology-3E1 George Mason University 4400 University Drive Fairfax, Virginia 22030-4444

U.S.A.

e-mail: jshaffe1@gmu.edu

Ayuna A. Shodotova

Institute of General and Experimental Biology Siberian Branch of the Russian Academy of Sciences

Sakhvanovoi Street 6. Ulan-Ude. 670047

**RUSSIA** 

e-mail: shodotova@mail.ru

Thomas J. Simonsen Department of Entomology The Natural History Museum Cromwell Road, London SW7 5BD

United Kinadom

e-mail: t.simonsen@nhm.ac.uk

Frantisek Slamka Racianska 61 SK-83102 Bratislava SLOVAQUIA

e-mail: f.slamka@nextra.sk

M. Alma Solis

SEL, USDA, Smithsonian Institution


P.O. Box 37012

National Museum Natural History

E-517, MRC 168,

Washington DC 20013-7012

e-mail: alma.solis@ars.usda.gov



Glaucocharis metallifera (Butler) from New Zealand. Photo by Birgit Rhode, NZAC, Landcare Research, Auckland.

Wolfgang Speidel Museum Witt Tengstr. 33 D-80796 München GERMANY e-mail: speidel-wolfgang@web.de

Felix Sperling
Department of Biological Sciences
University of Alberta
Edmonton, Alberta T6G 2E9
CANADA
e-mail: Felix.Sperling@ualberta.ca

Hari Sutrisno
LIPI - The Indonesian Institute of Sciences
Zoological Division
Research Center for Biology
PO Box 25, Cibinong 16911, Bogor
INDONESIA
e-mail: sutrisnohari@yahoo.com

Stephen Sutton Borneo Books PO Box 13908 88845 Kota Kinabalu, Sabah MALAYSIA e-mail: stephensutton7@gmail.com Kevin Tuck
Department of Entomology
Natural History Museum
Cromwell Road
London SW7 5BD
UNITED KINGDOM
e-mail: K.Tuck@nhm.ac.uk

Peter Ustjuzhanin Engelsa Str., 23, app. 106, Novosibirsk 63005 RUSSIA e-mail: petrust@mail.ru

Héctor Vargas Facultad de Agronomía Universidad de Tarapacá CASILLA 6D Arica, CHILE e-mail: havargas@uta.cl

Francesca Vegliante Staatliche Naturhistorische Sammlungen, Museum für Tierkunde Königsbrücker Landstr. 159, D-01109 Dresden GERMANY e-mail: francesca.vegliante@senckenberg.de David L. Wagner
Department of Ecology and Evolutionary Biology
University of Connecticut
Storrs, CT 06269
U.S.A.
e-mail: david.wagner@uconn.edu

Terry Whitaker
4 Crowtrees, Low Bentham
Lancaster LA2 7EE
UNITED KINGDOM
e-mail: t.whitaker1@btinternet.com

Chunsheng Wu
Institute of Zoology
Chinese Academy of Sciences
Beichen West Road, Chaoyang District
Beijing 100101
P. R. CHINA
e-mail: wucs@ioz.ac.cn

Hiroshi Yamanaka 4-18, Eiraku-cho Toyama City Toyama Pref. 930-0853 JAPAN e-mail: hycopm@po1.ctt.ne.jp

Zhaofu Yang
Canadian Centre for DNA Barcoding
Biodiversity Institute of Ontario
University of Guelph
Guelph, ON, N1G 2W1
CANADA
e-mail: yangzhaofu@nwsuaf.edu.cn

Shen-Horn Yen
Department of Biological Sciences
National Sun Yat-Sen University
Kaohsiung 804
TAIWAN
e-mail: shenhornyen@gmail.com

Ping You Institute of Zoology, Shaanxi Normal University Xi'an 710062 CHINA e-mail: youping@snnu.edu.cn

Dandan Zhang Institute of Entomology, Sun Yat-sen University Guangzhou, Guangdong 510275 CHINA e-mail: zhdd61@163.com